

Fixed Income Group Research

A credit perspective on global semiconductor shortages

January 2022

- Shortages of semiconductor chips are contributing to severe global supplychain disruptions and higher consumer prices for everything from cars to toothbrushes. Those disruptions are unlikely to ease in the near term.
- Part of the imbalance has been driven by supply, which can't be ramped up quickly. Chip manufacturing is highly inelastic and building out new capacity requires substantial capital and time.
- The pandemic has accelerated some secular trends, including remote
 work and cloud computing, that are likely to translate into permanent
 increases in chip demand. However, Covid-19-related pent-up spending
 and over-ordering by manufacturers to avoid production shutdowns
 should normalise.
- From a credit perspective, we are cautious on semiconductor companies. Bond valuations have become extremely tight, driven by excellent operational performance metrics and plentiful free cash flow. Looking ahead, chip supply is likely to eventually overshoot demand growth—the semiconductor industry is prone to boom and bust cycles. We see more value among their customers, industrial original equipment manufacturers (OEMs), many of which have proven adept at navigating both the chip shortages and inflationary pressures.

Author: Andreas Nagstrup, credit analyst

Chip shortages defy expectations

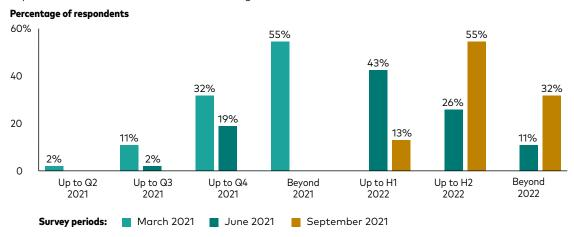
Since the shortage hit, industry participants have had a hard time assessing how long it will last.

A survey of semiconductor distributors conducted by AlphaWise in March 2021, shown in the figure below, found that 45% of respondents believed the shortages would be over by the end of 2021. In another survey conducted just six months later, expectations were pushed out over a year, with 32% of respondents believing the shortages would last into 2023.

Our view is that the shortages are likely to last another year or more, in line with the survey's latest central tendency of respondent expectations.

FIGURE 1. Expectations for market normalisation keep getting pushed out

Expected time frame for semiconductor shortages to last



Note: Percentages may not total 100% due to rounding. **Sources:** AlphaWise and Morgan Stanley Research, March 2021.

How we got here

Demand for chips initially fell sharply at the onset of the Covid-19 pandemic. Government-mandated lockdowns and dire predictions of a prolonged recession led to sharp cuts in industrial manufacturing and a buildup in chip inventories. Auto production in the United States, for example, fell by 23% in the second quarter of 2020 even though chip sales to that end market only declined by 6%.

Overly bearish demand forecasts led some of the hardest-impacted industrial customers to go so far as to use contractual language about natural disasters or other "acts of God" to extricate themselves from further chip deliveries.

Then the economy began to recover far more quickly than anticipated, and a surge in demand followed. Chip manufacturers struggled to respond accordingly due to both the length of the manufacturing process and the inelasticity of supply. The process

begins with wafer fabrication, which is highly capital-intensive, and building new capacity often requires three or more years. Taiwan Semiconductor Manufacturing Company, for example, is in the process of raising \$13.5 billion for a new facility in Arizona which is not expected to ship product until 2024.

Supply chain challenges exacerbated chip shortage

While chip manufacturers have been able to use spare capacity to increase supply over the last 12 months, other factors have prolonged the recovery in chip availability. For example, the finishing stages of testing and packaging chips typically occur in Southeast Asian markets such as Malaysia, where more than 50 chip makers operate fabrication plants. This past summer, however, lockdowns triggered by the Covid-19 Delta variant resulted in widespread chip supply disruptions, leading to steep cuts to auto production volumes during the third quarter of 2021. The recent spread of the Omicron variant represents a similar challenge going forward.

While the auto industry has seen improving semiconductor availability in recent weeks, the Omicron variant represents a distinct risk to the recovery of the sector, which may cause another wave of supply disruption this winter.

In addition, US chip customers have felt the effect of global shipping logiams since the start of the pandemic. Chips are usually shipped by air, so the loss of haulage space in commercial flights due to drastic cuts to plane travel reduced air freight capacity by as much as 75% in April 2020. This year, alongside soaring demand, air cargo rates have climbed to record highs. Still, the slow return of air cargo capacity in some regions could result in prolonged supply chain congestion well into 2022.

While the industry is using spare capacity and increasing supply at the margin, we believe that there is unlikely to be material new supply brought online in 2022 beyond expansion plans that were already in the works pre-Covid-19.

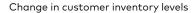
There will be an additional challenge for industrial OEMs: Most capacity set to come online over the next several years will be for advanced, higher-margin chips, rather than the older chips these manufacturers rely on.

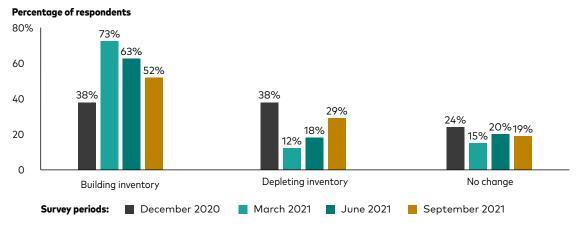
Looking ahead, demand will be key

Our credit research team expects a permanent increase in chip demand from PCs and other semiconductor end markets like networking equipment for remote work and learning. Cloud computing apps and associated data centre equipment should remain growth vectors as well. On the other hand, demand related to pent-up spending on consumer electronics is likely to prove more transitory.

An even more worrisome development will be the winding down of widespread over-ordering and inventory hoarding on the part of distributors and OEMs—behavior that has aggravated chip shortages. The AlphaWise survey of chip distributors showed that inventory-building was prevalent throughout 2021, and even the latest reading shows that more than half of their customers are continuing to amass inventory. Those survey results, shown in the figure below, fit with reports of double- or even triple-ordering on the part of OEMs. Such widespread over-ordering is a trend which is unlikely to end well for chip manufacturers.

An end to inventory hoarding by OEMs could lead to a sharp downturn in demand





Note: Percentages may not total 100% due to rounding. **Sources:** AlphaWise and Morgan Stanley Research, March 2021.

A wind-down in over-ordering may have already started. Data from the Semiconductor Industry Association indicate that while trailing three-month sales growth remains elevated at around 28%, the growth rate inflected in August and shows some pullback.

Our credit outlook for semiconductor manufacturers and industrial OEMs

Current credit valuations of semiconductor chip manufacturers' securities reflect supportive market trends. Market data and research provider WSTS estimates that for 2021, revenues will have risen by 25%, units sold will have climbed 17% and the average selling price of a chip will have risen 6%. That compares favourably to averages for the preceding decade (2011–2020), when revenues grew by just 5%, units sold rose by 7% and the average selling price of a chip declined by 2%.

The future is unlikely to be as bright as 2021 might suggest, however. As chip shortages persist into 2022, they will continue to add to global inflationary pressures. Double-ordering and inventory hoarding are likely to contribute to significant oversupply when the cycle turns. So too will recent substantial capacity expansion efforts.

We see more value downstream in the debt securities of industrial OEMs, many of which have managed to successfully navigate supply shortages and rising input costs, including for labour. Moreover, supply constraints have enabled OEMs to raise prices to protect their margins, adjust their product mix to focus on their most profitable offerings, and improve their cash flow.

Car manufacturers and many other industrial OEMs are also in the midst of a cyclical upturn thanks to strong demand coming out of the pandemic. As a result, we would expect production volumes to accelerate as the semiconductor shortages eventually normalise.

Written in collaboration with Min Fang, credit analyst, and Scott Miles, senior credit analyst.

Who we are

FIXED INCOME GROUP

\$2.2 tn

Vanguard Fixed Income Group manages \$2.2 trillion globally in active and passive funds with a global team of more than 175 investment professionals.

Data as at 31 December 2021.

YEARS IN FIXED INCOME

35+ years

Vanguard's active fixed income team manages over \$607 billion across various actively managed fixed income strategies. For more than 35 years, Vanguard has managed active fixed income funds with an experienced team of credit research analysts, traders and portfolio managers.

WE MANAGE RISK

90+

Our investment teams are supported by our 50-plus member economic research team that informs our economic outlook and our 90-plus member risk management team that is integrated into our investment process.

Connect with Vanguard® • global.vanguard.com

Investment risk information

The value of investments, and the income from them, may fall or rise and investors may get back less than they invested.

Past performance is not a reliable indicator of future results.

Any projections should be regarded as hypothetical in nature and do not reflect or guarantee future results.

Important information

For professional investors only (as defined under the MiFID II Directive) investing for their own account (including management companies (fund of funds) and professional clients investing on behalf of their discretionary clients). In Switzerland for professional investors only. Not to be distributed to the public. This document is published by Vanguard Group Inc. It is for educational purposes only and is not a recommendation or solicitation to buy or sell investments. It should be noted that it is written in the context of the US market and contains data and analysis specific to the US.

The information contained in this document is not to be regarded as an offer to buy or sell or the solicitation of any offer to buy or sell securities in any jurisdiction where such an offer or solicitation is against the law, or to anyone to whom it is unlawful to make such an offer or solicitation, or if the person making the offer or solicitation is not qualified to do so. The information in this document does not constitute legal, tax, or investment advice. You must not, therefore, rely on the content of this document when making any investment decisions.

Issued in EEA by Vanguard Group (Ireland) Limited which is regulated in Ireland by the Central Bank of Ireland.

Issued in Switzerland by Vanguard Investments Switzerland GmbH.

Issued by Vanguard Asset Management, Limited which is authorised and regulated in the UK by the Financial Conduct Authority.

Vanguard^{*}

© 2022 Vanguard Group (Ireland) Limited. All rights reserved.

© 2022 Vanguard Investments Switzerland GmbH. All rights reserved.

© 2022 Vanguard Asset Management, Limited. All rights reserved. 0122_959